STA2023 Statistics Test 1 Review Chapters 1-3

1. Identify the population and sample.

A survey of 898 U.S. adult VCR owners found that 16% had VCR clocks that were currently blinking "12:00.
Population: Sample:
2. Determine whether the numerical value describes a parameter or a statistic
According to USA Today, the median salary for Pittsburgh Steelers in the 2004 season was \$895,716.
In a survey of a sample of UNF students 75% say we need more options for food on campus.
3. Determine which data are qualitative and which are quantitative.
Colors if the rainbow
Zip codes
Salaries of Baseball Players
GPA's of Students at FCCJ
4. Identify the data set's level of measurement (nominal, ordinal, interval or ratio)
Temperature
Amount of money in your bank account
Top five colleges in US
Hair color
5. Classify the Sampling method (Simple random sample, Stratified, Cluster, Convenience or Systematic)
A student survey's his friends for a class project.
A state trooper uses a radar gun to record the speed of every 5th car on the highway
A school board selects all of the students in 5 of the ten schools in the district to participate in a study.
A teacher selects one student in each of the 5 groups to come to the board and do a problem.
Amanda puts all of friend's names in a hat and selects one to go to the concert with

Using the frequency distribution, build an extended frequency distribution, draw a frequency histogram, a cumulative frequency graph and answer questions about the data.

6. Fill in the table.

Class	Frequency	Midpoint	Relative Frequency	Cumulative Frequency
79-93	9			
94-108	12			
109-123	5			
124-138	3			
139-153	2			
154-168	1			

7. What percentage of the data is from 109-123?
8. What percentage of the data is at most 108?
9. What percentage of the data is at least 139?
10. What percentage of the data is more than 153?
11. What percentage of the data is less than 109?
12. Draw a Frequency Histogram
13. What is the shape of the distribution?

14. Draw a Cumulative frequency graph

Use the frequency distribution to answer the questions.



15. Determine the nu	mber of classes.		_
16. Determine the from	equency of the class or class	es with the least frequency	
17. Determine the fro	equency of the class with the	greatest frequency	
18. Determine the nu	mber in the sample		
	lative frequency for the four		
	pe of the data		
	gram represents the number of C are marked on the horizon	•	nployees of X.Y.Z. Construction. median, and mode.
Mean:	Median:	Mode:	
Calculate the Mean,	median, mode, variance, a	and standard deviation usi	ing the stem and leaf plot.

Assuming the data is from a population write the appropriate symbols.

- 22. Write the original data set.
- 23. Mean: 24. Median:
- 25. Mode: 26. Variance
- 27. Standard deviation:

Find the range, sample standard deviation and sample variance. You may use a calculator but if you don't have one use the chart below. Assume the data is from a sample and use the appropriate symbols.

Х	x-mean	(x-mean)^2
6		
8		
7		
10		
13		
Sum=	Sum=	Sum=

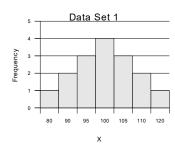
28.	Range:
29.	Sample variance:
30.	Sample standard deviation:

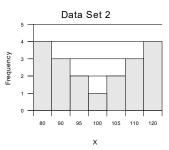
31. Here are scores on an English paper for all of the students in and English composition class. Find the mean, variance, and standard deviation. Use the appropriate symbol.

58	88	79	76	66	99
80	94	84	72	69	94
93	92	80	84	90	69
67	54	90	89	95	76
86	80	98	63	94	84

- 32. An environmental organization estimates for automobile models tested recently predicted a mean of 24.9 mpg and a standard deviation of 6.6 mpg for highway driving. Assume that the data is symmetric and bell-shaped. Use the Empirical Rule to answer the following questions:
 - a) In what interval would you expect 95% of the cars' mileage to be found?
 - b) About what percent of cars should get more than 5.1mpg?
 - c) About what percent of cars get between 5.1 mpg and 38.1mpg?
 - d) Find the gas mileage of the worst 2.5% of all cars.

33. Both data sets represented have a mean of 100. One has a standard deviation of 9.5, and the other has a standard deviation of 14.3. Which is which? Explain your reasoning.





34. Suppose you roll a standard six sided die. List the sample space.

35. List the outcomes in the event "Roll an even number"

- 36. Is this event simple?
- 37. Find the probability of rolling an even number.____
- 38. Find the probability of selecting a king from a deck of cards
- 39. Find the probability of not selecting a king from a deck of cards_____
- 40. Find the probability of rolling a 6
- 41. Find the probability of rolling a "6" given that an even number was rolled._____
- 42. Are the events "rolling a 6" and "rolling an even number" independent?

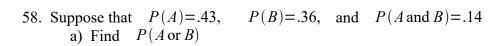
Gender			
	Male Female		Total
Party ID			_
Democrat	165	279	444
Independent	47	73	120
Republican	191	225	416
Total	403	577	980

Use the chart above to find the following probabilities.

- 43. Find the probability of selecting a democrat.
- 44. Find the probability of selecting a democrat given that you have selected a female.
- 45. Find the probability of not selecting a male.
- 46. Find the probability of selecting a democrat of an independent
- 47. Find the probability of selecting a republican or a female _____

48. Two cards are selected from a standard deck of 52 playing cards. The first card is replaced before the second card is selected. Find the probability of selecting a diamond and then selecting a king.
49. The probability that a person in the United States has type B+ blood is 9%. Five unrelated people in the United States are selected at random. a) Find the probability that all five have type B+ blood
b) Find the probability that none of the five have type B+ blood
c) Find the probability that at least one of the five as type B+ blood.
50. You select a card from a standard deck of 52 playing cards. Find the probability of that the card is a 7 or a diamond. Are these events mutually exclusive?
51. You select a card from a standard deck of 52 playing cards. Find the probability that the card is a 7 or an ace. Are these events mutually exclusive?
52. Suppose a password consists of 3 letters.a) How many passwords can be made?b) What is the probability of guessing the correct password?
53. You want to select a four person committee out of a total of twelve people. How many ways are possible?
54. You want to select a four person committee out of a total of twelve people. Each person selected for the committee will be assigned a job. (President, Vice President, Secretary, or Social Coordinator) How many ways are possible?
55. There is an urn containing 20 balls. 5 balls are red, 6 are white, and 9 are yellow.a) Calculate the probability that a randomly selected ball is white.
b) Calculate the probability that a randomly selected ball is white or yellow.
c) Calculate the probability that a randomly selected ball is not white. (use the complement rule)
56. A standard six-sided die is tossed.a) Calculate the probability that an even number is rolled.
b) Calculate the probability that a number greater than four is rolled.
c) What is the probability for an even number given that a number greater than four has been rolled.
d) Are the events of "rolling an even number" and "rolling a number greater than four" independent. Explain

57. Of 20 students in a class 12 have brown hair. Two of the students are chosen at random.
a) Find the probability that both have brown hair.
b) Find the probability that neither have brown hair.
c) Find the probability that at least one has brown hair.
c) I ma the probability that at least one has brown han.
d) Find the probability that the first one has brown hair and the second does not
e) Find the probability that exactly one has brown hair.



- b) Are the events A and B mutually exclusive? Why or why not?
- c) Find P(B|A)
- d) Find P(A|B)
- e) Are the events A and B independent? Why or why not?
- 59. Find the number of ways that 9 toys can be divided between 4 children if the youngest is to receive 3 toys and each of the others 2 toys.

60. Suppose a password consists of 5 letters. How many passwords can be made? What is the probability of guessing the correct password?
61. A license place consists of 3 letters followed by 3 numbers. How many license plates are possible if the letters o and i are not used.
62. You want to select a five person committee out of a total of twelve people. How many ways are possible?

- 63. You have 10 men and 12 women. How many ways can you select 2 men and 3 women for a jury.
- 64. You have 13 players on your baseball team. You must choose 9 of them for your batting line up. How many ways can you choose the nine players from the total of thirteen for the batting line up?